

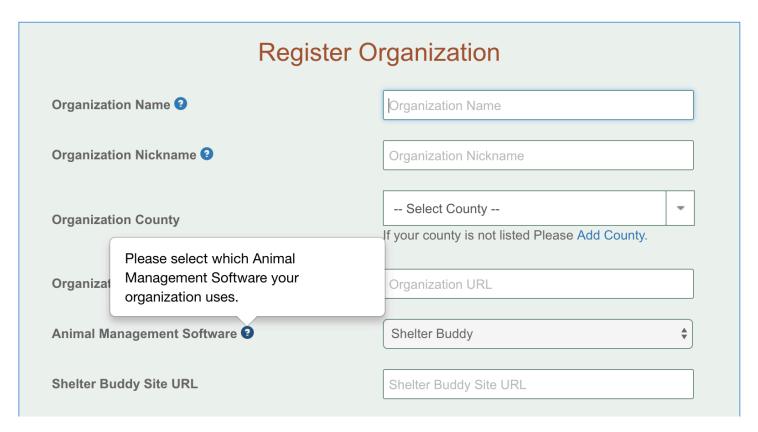
Shelter Buddy User

How do I get started with Maddie's Pet Assistant?

To get your data automatically importing into the MPA Website, all we need is your unique Shelter Buddy Site URL. It will look like this example: https://testorganization.shelterbuddy.com/.

If you have Registered and are using Maddie's Pet Assistant already, just email your Shelter Buddy URL to mpa@maddiesfund.org.

If you have not yet registered, you can add your URL when you fill out the online Registration Form: https://www.maddiespetassistant.org/Account/ExternalRegister



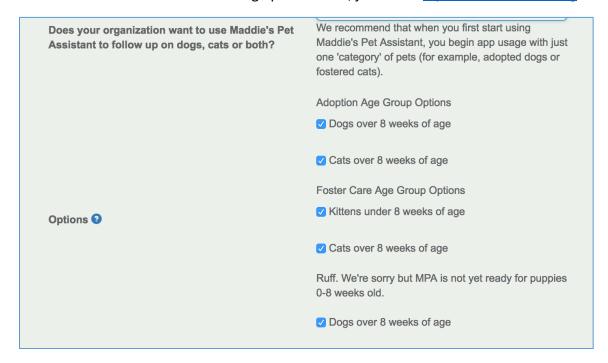
On the back-end, we will work with Shelter Buddy directly to get your data importing as soon as possible.

Please anticipate this taking 3-5 business days. Once your data is imported, your organization's MPA account is live and communications will be sent to end users (e.g., adopters and/or foster caregivers) automatically.



During registration your organization can decide which types of pets you want to use MPA on behalf of. We recommend that when you first start using the app, select just one 'category' listed below.

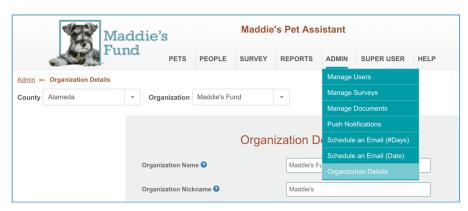
If you are a current user and would like to change preferences, just email mpa@maddiesfund.org.



You'll also need to provide the contact to whom you'd like Maddie's Pet Assistant to send survey submissions and alerts (e.g., the primary foster care program contact or primary adoptions counselor).



Contact info is required at registration, but it can be updated at any time on the **Edit Organization Screen**.





What data will import?

Data from Shelter Buddy will be updated up to twice daily, if any changes have been made to the pet's record. Import includes basic pet record information, pet status/relationship, vaccination record data and a few fields regarding pet history. Medical records and weight will not be imported.

Basic Pet Record Information

- Pet Name
- Pet Species
- Pet Sex
- Pet DOB
- Pet Age
- Spay/Neuter Status
- Primary Color
- Secondary Color
- Pattern
- Health Status (e.g., Asilomar Status healthy, treatable, untreatable, etc.)
- Imported Pet Biography
- Pet Status (e.g., active, deceased, return, etc.)
- Microchip Number Microchip Issuer
- Rabies Tag Number Relationship Type
- Adopted By
- Adoption Date
- Fostered By
- Foster Care Date
- Pet Photo

Pet History Information

- Came to Shelter as (e.g., stray, transfer, etc.)
- Brought in By (e.g., ACO, Born in care, Public drop-off)
- Date Brought In
- Pet ID

Vaccination Information

- Vaccination Name
- Vaccination Type
- Date Given
- Vaccine Manufacturer
- Vaccine Lot Number
- Date Due

Data will import into the MPA Website, but anything added or changed there will NOT import back into Shelter Buddy. We want to keep your animal shelter management data pristine!



Best Practices:

- Your data will import within 3-5 days of registration, so be sure to train your staff and let your caregivers know they will be receiving an app account email.
- If possible, try to have all vaccination records/due dates, microchip info and rabies tag # in your Shelter Buddy software before the pet's status changes to foster care/adoption and is imported into MPA the first time.

More information and short videos about Maddie's Pet Assistant can be found here: https://www.maddiesfund.org/mpa-learn-more.htm

For support, you can email mpa@maddiesfund.org and/or join our MPA group within the Maddie's Pet Forum: https://maddiespetforum.org/group/maddie-s-pet-assistant/.